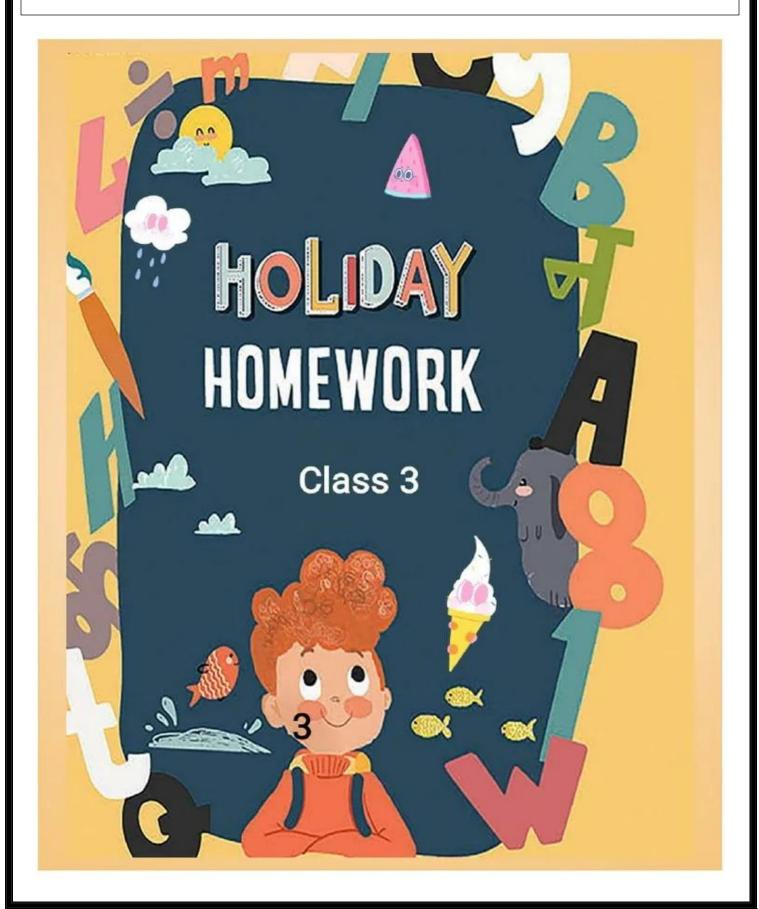
NAV JEEWAN MODEL SCHOOL

WZ-IIIA BLOCK VISHNU GARDEN NEW DELHI-110018



NAV JEEWAN MODEL SCHOOL ENGLISH

Dear students utilize the time smartly by: -

- 1. Study well
- 2. Read books
- 3. Help parents in household
- 4. Engage yourself in hobby
- 5. Play games
- 6. Revise all the UT syllabus

Activity Time: -

- 1. Write five describing words showing facial expression paste their picture in A3 sheet and write the expression shown.
- 2. Paste 5 pictures of each singular nouns and plural nouns on chart and name them.
- 3. Make a word train of 10 words and also paste suitable pictures in scrapbook
- 4. Write and paste any 5 common nouns and proper nouns in A-4 sheet.

Listening Time: -

- 1. https://youtu.be/aJNqJXZ9s90?feature=shared
- 2. https://youtu.be/kAo4-2UzgPo?feature=shared


Conversation Time: -

1. https://youtu.be/8irSFvoyLHQ?feature=shared

Reading Time: -

Read the stories given below in front of your family.

RAINBOW FISH TO THE RESCUE



A long way out in the deep blue sea there was a school of fish. Each of them had a sparkling silver scale a gift from the Rainbow Fish. One day a little striped fish appeared. "Can I play with you?" he asked. "No,"

said the fish with jagged fins. "You need a shiny scale to play flash-tag and you don't have one."

Rainbow Fish felt sorry for the little striped fish, but he didn't want to lose his new friends, so he didn't say anything. He just swam off with the others.

The little striped fish was left all alone.

Rainbow Fish remembered how he had felt when he had no friends. "That little striped fish must feel very sad and lonely," he thought. Suddenly, a shark shot into the middle of the school of fish. Rainbow Fish and his friends raced to hide in a crack in the reef where the shark could not reach them. They were safe. But the little striped fish wasn't

Rainbow Fish was very worried "The little striped fish is out there all alone," said Rainbow Fish. "We have to help him!"

With that, Rainbow Fish left the safety of the reef. "Let's go!" he called the other fish trembled with fear, but they knew what they had to do. They sped out of the crack after Rainbow Fish and swarmed around the shark, making him quite dizzy.

Rainbow Fish led the little striped fish to safety.

"Thanks for saving me," said the little striped fish.

When the other fish returned to the reef, they asked the little striped fish to play with them.

"But I don't have a shiny scale," said the little striped fish.

"We can play fin-tag instead," said the other fish, and then they all swam off together, playing happily in the deep blue sea.

Reading-comprehension

The two FROGS.



Once two frogs played near a pot of cream.

They decided to look into the pot and fell into it. They couldn't get out of the pot. So they and round in the cream.

One of them is afraid and said:

- Oh, this is the end of my life!"
- It stopped swimming and sank.

But the second frog is brave and clever. He swam and swam and beat the cream with its litt



and beat the cream with its little feet. The cream became a ball of butter. The frog jumped on the ball of butter and got out of the pot!!!

Answer the questions:

- 1. What is the moral of this tale?
- 2. Do you always overcome the problems?
- What is the second frog like? Describe in 3 adjectives.
- 4. What would you recommend people who are in trouble?

- 1. Go to the library. Reading story books enhance language and vocabulary and write down new words in your assignment copy. Make a habit of reading one story every day.
- 2. Read assignment (Read the passage and answer the questions)

All the children in the colony are happy. They are getting a new playground. There is tall ladder and a slide to slide down. Under the slide is a tunnel to crawl through.

There is also swimming bridge to go across from one side to another. There are monkey bars for children.

There are 4 swings it takes the children high up in the air and two see-saws. There are so many things to do in this new playground. All the children are happy and they are getting a new playground.

Questions: -

- How many swings in the park?
- Why are the children in the colony happy
- Write opposite of up_____ and short_____

3. Writing Time: -

- 1. Do 25 pages writing in holiday homework notebook.
- 2. Read about any one leader you like and write five sentences what do you like in that leader.
- 3. Read and write the story (the dishonest hand) in holiday homework notebook.
- 4. Do the worksheets given below.

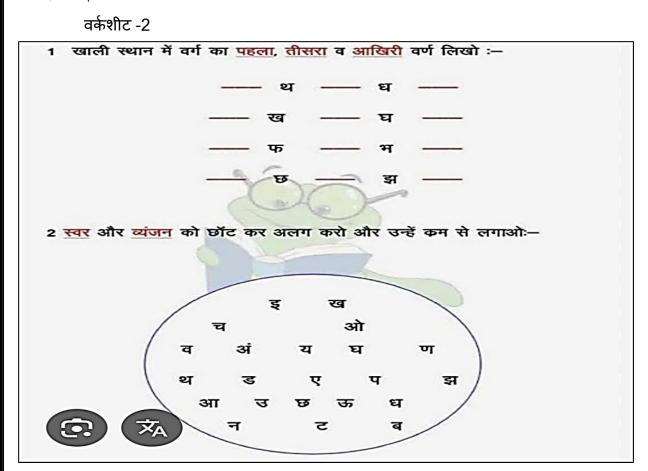
	(W) Nobel (W) (W)	Date:
Con	vert each singular noun	to plural, and each plural noun to singular.
(1)	power	(20) beach
(2)	dragon	(21) staple
(3)	file	(22) trench
(4)	charm	(23) penny
(5)	whiteboard	(24) company
(6)	wish	(25) dinner
(7)	empty	(26) gallery
(8)	fax	(27) girl
(9)	daisy	(28) sky
(10)	disc	(29) gas
(11)	phone	(30) library
(12)	spy	(31) atrocity
(13)	key	(32) keyboard
(14)	enemy	(33) party
(15)	reality	(34) club
(16)	critic	(35) lunch
(17)	backpack	(36) match
(18)	fox	(37) bush

NAV JEEWAN MODEL SCHOOL HINDI

- 1. 20 पेज सुलेख लिखें।
- 2. कक्षा में हिंदी पाठमाला और हिंदी व्याकरण के कराएं सभी कार्य याद करें।
- 3. पश् पक्षियों के चित्र प्रोजेक्ट फाइल में चिपकाए।
- 4. तिरंगा का चित्र बनाएं और उसके बारे में पांच पंक्तियां लिखें।
- 5. स्वर और व्यंजन का चार्ट बनाएं।
- 6. मेरा विद्यालय पर अनुच्छेद लिखें।

वर्कशीट- 1

- क. इनकी भाषाएं बताएं:-
- १. रेडियो सुनना
- 2. फोन पर बात करना
- 3. अखबार पढ़ना।
- 4. ईमेल करना
- 5. भाषण करना
- 6. मैसेज पढ़ना



				वर्कशी	<u> </u>				
1.	शब्द किनके मे	त्र से बनते हैं।							
क	वाक्यों के		ख। वणे	ि के	ग।	स्वर	ों के		
2.	'अमृता पानी पी	ती है' में उद्देश	य बताएं।						
क।	पानी	ख।	अमृता	ग।	दोनों				
3.	आगत स्वर वाल	ग शब्द है।							
क।	दांत	ख।	चाक	ग।	चांदर्न	ÌI			
4.	वर्ण कितने प्रक	ार के होते हैं							
क।	चार		ख। दो			ग।	दस		
5.	पंजाब में कौन र	ती भाषा बोली उ	गाती है।						
क।	पंजाबी	ख।	कन्नड़	ग।	मराठी				
	(ग) संसार व (घ) कर्नाटक (ड) ई-मेल व	में कन्न	ड़ आषा	बोली	जाती		()))	
	. भारत में वि (i) रा . उचित शब्द	ठी (ii) ਾ	ф·····	(iii) हि					ु ःसः
	लिखित	न , रोमन,	लिपि, ११	४ सित	म्बर ,	कश	मीरी , मं	ाँखिक	

NAV JEEWAN MODEL SCHOOL SCIENCE

- 1. "Save and Conserve Water."
- a. Make a poster (A3 size) on "How to Save Water."
- b. Get a "Water Pledge" signed by at least 10 people in your colony / locality.
- c. Paste at least two photographs of your campaign on the poster.
- 2.Our planet now faces a global extinction crisis never witnessed by humankind. Scientists predict that more than 1 million species are on track for extinction in the coming decades. Search 3 animals and 3 plants which are threatened with extinction and write the reason of extinction.

Refer: https://youtu.be/-JP-zoBLyWE

https://youtu.be/Tbp9AyitsJ8 https://youtu.be/tyJU4e5Tyjo 3.Unsung heroes of the Everest

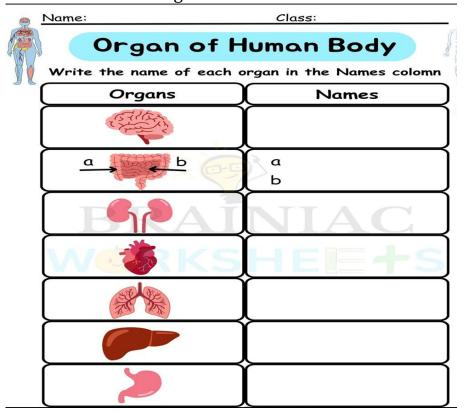
Watch the video:

https://youtu.be/CtbQgLIuFyg https://youtu.be/A6pLnf400M0

Write a short note on the Unsung heroes of the Everest in scrapbook and paste picture also after watching the video.

4. Revise the chapters "Living and Non-Living Thing" and "Human Body"

5. Do the worksheets given below



Topic: Living and non-living things
NAME: DATE:
Q 1. Fill in the blanks:
a) Insects take in air through
b) move in search of food and water.
c) make their own food.
d) Most plants grow from
e) Plants to stimuli.
Q 2. Answer in one word.
a) Anything that causes a response in a living thing
b) A plant which closes its leaves when touched
c) The time period for which a living thing lives
d) The part where stomata are present
e) The part through which fish breathe
Q 3. Tick (✓) the true statements and cross (X) the false ones.
a) Animals produce their own food.
b) Non-living things need air.
c) Plants respond to stimuli.
d) A sunflower does not show any movement.
- * * * * *
Human Body
1. Fill in the blanks
a is the smallest unit of our body.
b. There are organ in our body. c. Kidney removes from our body.
 d organ pumps blood to different parts of the body.
Match the organ to the system it belongs.
Digestive system
3. Circle the odd one out.
a. ears nose heart skin b. blood nerves heart circulation
b. blood nerves heart circulation c. kidney urine brain sweat
4. Define
a. cell

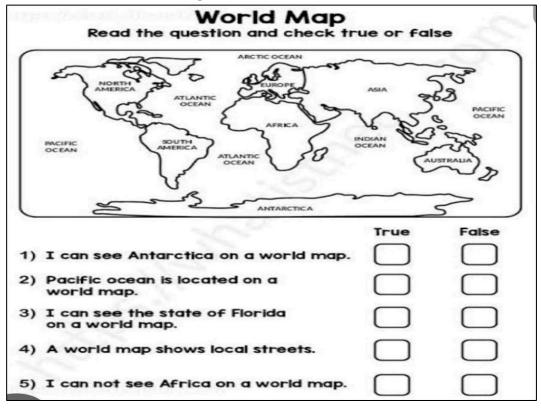
NAV JEEWAN MODEL SCHOOL

SOCIAL SCIENCE

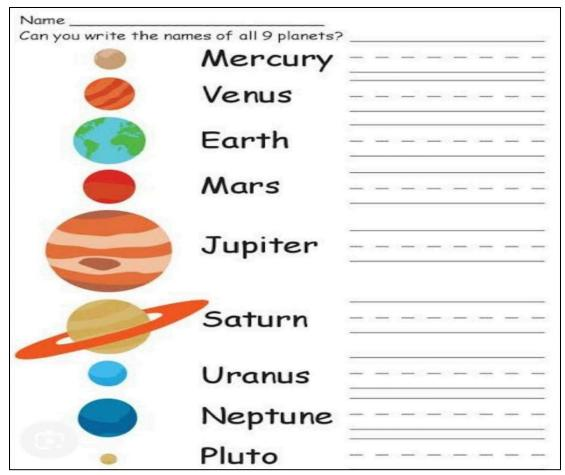
- 1. Make a poster on save environment.
- 2. Write a paragraph about pollution in India.
- 3. Make a first aid kit.
- 4. Write state and their capital on A-4 size sheet.



5. State true and false against the statement.




6. Make a model of earth.



- 7. Write about your favorite leader on A3 sheet with pictures.
- 8. Mark all the state on the map of India.



- 9. Collect information about the union territory "Andaman and Nicobar Island" under the given subheading make a project file using relevant picture and illustration.
- A. Climate and location
- B. Plant and animal life
- C. Transport and communication
- D. Life of people
- E. Tourism
- 10. Make a pamphlet on the topic child labour.
- 11. Picture study



We Are Equal

- 1. Paste pictures of famous male and female personalities who works in the same field.
- 2. Professions given below -:
- <u>Air force (for example male wing commander Abhinandan Varthaman and female -wing commander Vyomika Singh)</u>. Paste the picture of given person.
- Chef
- Cricketer
- Fashion designer
- Astronaut
- Boxer
- <u>Badminton player</u>
- 3. Write words around the pictures (like: equal, respect, kindness.)
- 4. Write a short message at the bottom on Gender Equality.

(Note: - Do this activity in your activity file.)

NAV JEEWAN MODEL SCHOOL

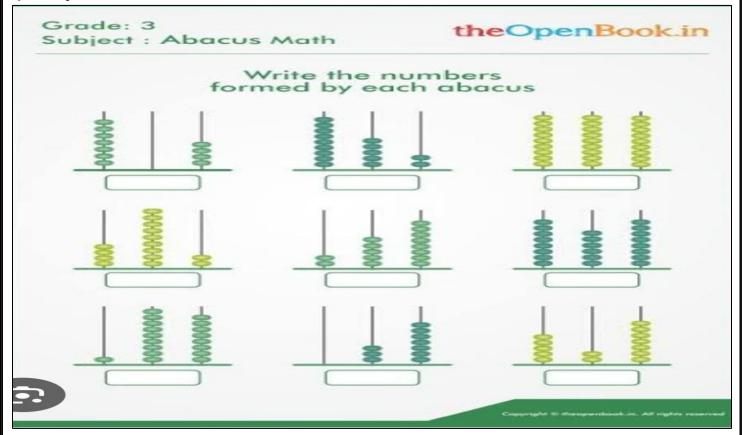
MATHS

- Q.1 Make a scrapbook and do the following activities in it: -
 - 1. Collect registration numbers of any 10 cars in your locality.
 - (A)Write numbers in words
 - (B)Write the number in expanded form
 - ©. Arrange the numbers in place value table
 - (D). Find the face value of all cars number
 - (E). Arrange the number in ascending and descending order
- Q.2 paste worksheet in notebook.

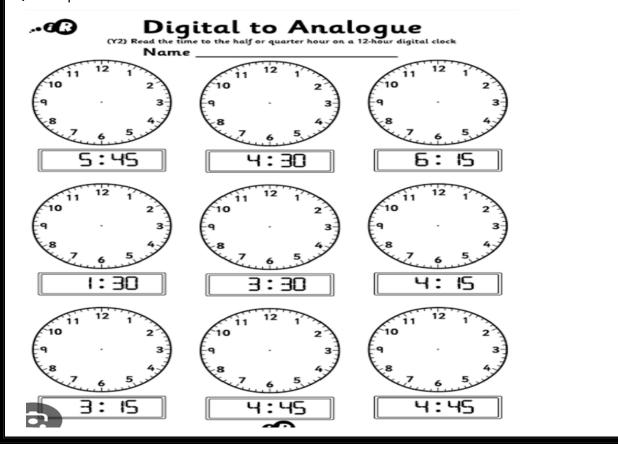
Complete the Patterns
$\bigcirc \triangle \bigcirc \triangle ___$
$\wedge \circ \wedge \circ$

Q.3 Draw or paste picture of flags from any 4 countries the flag should be divided into 3 or 4 equal parts, write down the fraction of each colour in the flag.

Q.4 complete abacus worksheet.



Q.5 complete worksheet.



Q.6 learns and writes 2 to 20 tables in notebook.

Q.7 Make a hut by use of different shape of cardboard.

Q.8 Addition: -

ADDITION WORKSHEETS FOR GRADE 3

All these questions involve finding the missing addend for these sums. All the missing addends are a number from 1 to 9

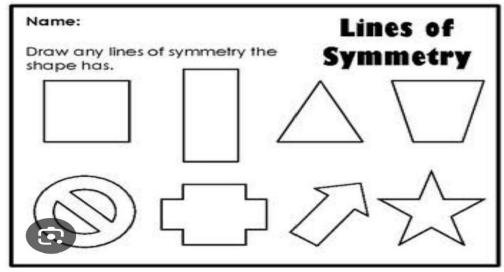
$$+62 = 67$$

Q.9 Make a list of the height and weight of your family members.

Q.10 Paste the pictures of currency of any 10 countries in your notebook $\,$

0r

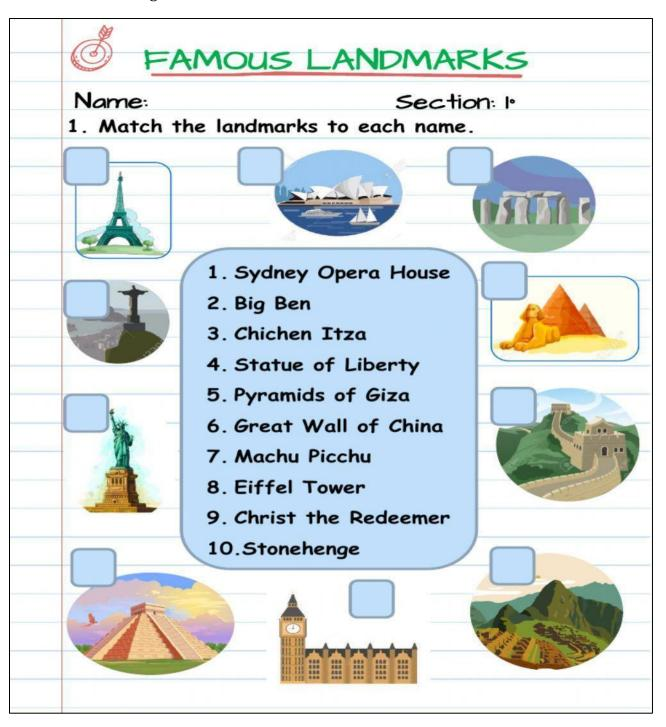
Paste worksheet of symmetry



Q.11 Do practice of chapter 1 and 2 for unit test.

NAV JEEWAN MODEL SCHOOL GK

- 1. Collect 5 different types of medicinal leaves, dry them (keeping in newspapers for 4-5 days), paste them in scrap book and write their uses neatly [Leaves of Tulsi, neem, bay, curry, eucalyptus can be used].
- 2. Write 2 current affairs daily
- 3. Make a chart on our national symbols paste pictures also
- 4. Search and collect information about any one great Indian leader and write about him/her on A-3 sheet paste picture also.
- 5. Draw / paste pictures of dresses of India in scrapbook write name also Pocket thank you for that play
- 6. Do the worksheet given below



NAV JEEWAN MODEL SCHOOL DRAWING

- Q.1 Make a colour wheel.
- A. Draw any fruit by using primary colours
- B. Draw a bird by using tertiary colours.
- Q.2 Take an old newspaper and make a giraffe on it cut out the image and use sketch pen to make black spots.
- Q.3 Make a Father's Day card.
- Q.4 Make a pencil stand.
- Q.5Make a lippan art wheel.
- Q.6 Make a wall hanging.

